
# **Literacy**Activity Booklet





Name:





### Phase 2 Early Reading Comprehension Activity

Read the sentence. Add the information to the picture.



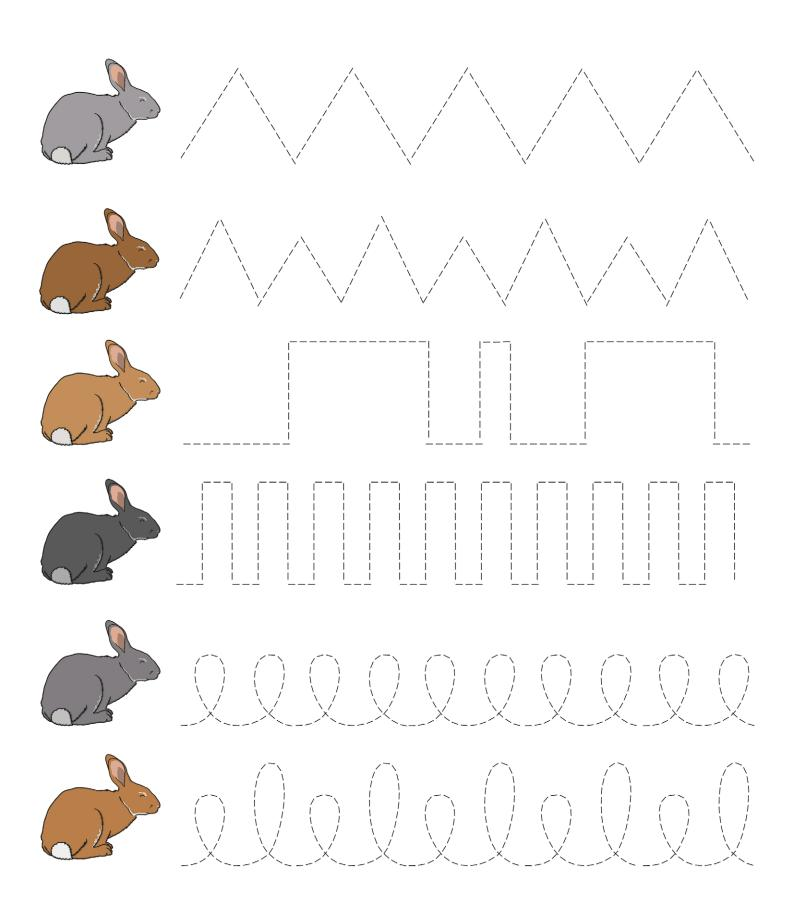








#### **Bunny Hop Pencil Control**







### Farm-Themed Phase 2 Say It, Join It, Write It


Look at the picture. Say the word. Join the letters to build the word, then write the word in the boxes.

#### join it write it say it d ck t u α d n i m e n h ck 0 t k e C r α b h 0 ff d g ll u m b d SS





### **Toys Pattern Tracing Activity**



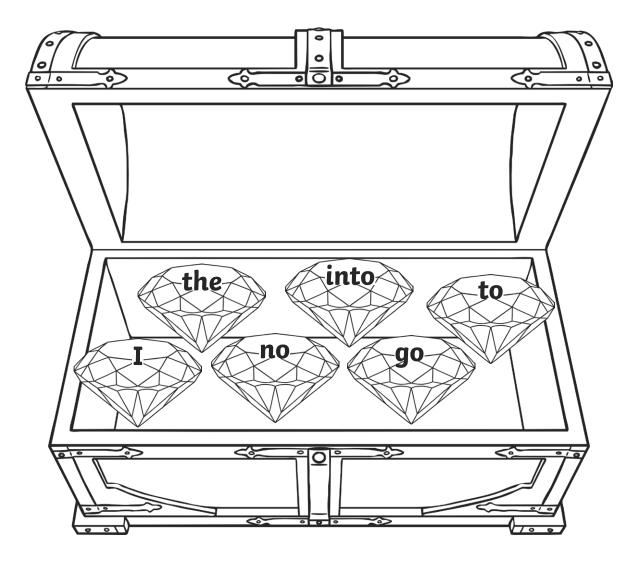




## Pirate Treasure Tricky Word Colouring

Read the tricky words. Then, colour the gems in the treasure chest using the clues.

I = red no = blue the = yellow to = green go = orange into = purple








### Connect the Dots Pencil Control Patterns

Carefully trace over the patterns to connect the dots on the pictures. Can you finish each pattern?







### I Spy and Read

Draw a line to the matching picture when you have read each word.

cup

mix

ted

pet

pad

win

bib



ՌՈՌՈՌՈՌՈՒ

pop


Challenge: Can you spell a word to match one of the pictures?





### Phase 3 Early Reading Comprehension Activity

Read the sentence. Add the information to the picture.





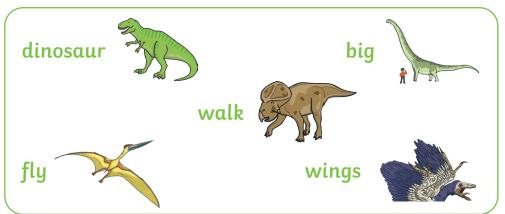







### **Dinosaurs Writing Activity**

Write a sentence about each of the dinosaur pictures. Use the boxes at the top to help you.












### Pirate Treasure Writing Tricky Words

Write the tricky words to help the pirates reach the treasure!







#### Under the Sea Writing Activity

Write a sentence about the under the sea picture. Use the boxes at the top to help you.

